

The BDC staff is pleased to announce this year's recital theme: "LET'S DANCE!"

We look forward to seeing all the students hardwork come to fruition recital weekend.

MAY 20 - 23 will be the final week of lessons at the studio.

#### Spacing Rehearsals and Dress Rehearsals count as your final lesson in May

#### Attendance to all Spacing Rehearsals and Dress Rehearsals is MANDATORY in order to perform in the recital.

\*Please refer to the Newsletters/Schedules page on the website for your dancers rehearsal schedules. Grades 6-12 are involved with Spacing.

#### All Schedules & Forms

are available on our website for your convenience. Please LIKE/FOLLOW our Facebook and Instagram pages for weekly updates and reminders as recital time approaches.

#### Recital T-shirts Students 1st - 12th grade will wear their recital shirts for finale.

Orders can be placed by going to:

https://stores.inksoft.com/blair\_dance\_center/shop/home



#### DRESS REHEARSAL: MAY 30 & 31 Class Rehearsal Times Are TBA

Please be present in the auditorium 15 minutes before the time designated on the rehearsal schedule, in costume for your first dance. If you have more than one costume, bring the additional costumes on a hanger. Dancers may change costumes in the vocal music room.
Please put your child's name in her costumes, shoes, and all accessories.
Signs will be posted at the end of each row of seats indicating where each class will sit.
Please sit with your daughter in the row with her class. An adult must accompany each child. We will bring the dancers from the audience to the stage to rehearse, they will then be returned to the audience.

#### This is a Dress Rehearsal.

Bring all costume pieces, tights and dance shoes. The order of the dances to be rehearsed will be posted on the side walls of the auditorium. No food or drink may be consumed in the auditorium. You and your dancer may go to the cafeteria area if you need a snack. Dress rehearsal is also a time for the children to see the other dances in the show. We ask that you stay seated with your class for most of the time and be courteous to the dancers who are rehearsing on stage. Rehearsal takes time so please plan accordingly.

\*Firm order deadline April 28



**Recital Dates and Times:** 

Saturday June 1, 2024 Show 1: 1:30pm Show 2: 6:00pm Sunday, June 2, 2024 Show 3: 1:30pm

Recital Location: Blair High School Auditorium 440 North 10th Street Blair, NE 68008

#### Undergarments

Tween/Teen students should have tan/nude colored undergarments/bras with seamless/clear straps to wear under their costumes. There are a wide variety of styles available. You can find these at Bobby's Dancewear, Victoria's Secret or online at www.discountdance.com and www.dancewearsolutions.com.

# Undergarments



\*Please take a moment to check the LOST & FOUND BOX located by the front desk of the studio. Items that are not claimed by RECITAL will be donated.

#### **Recital Music**

We encourage students to practice their recital routines at home. We want them to be prepared for their best recital performance.

Recital music is available on our website, available from the drop down menu under the **RECITAL** tab. Music is being added daily, if you don't see all of your music, please check back in a day or two.

Thank you for your patience as we finalize all music edits before adding them to the website.



#### **RECITAL: JUNE 1 & 2**

**Dressing Rooms** for the recital will be the vocal music room and the band room. High school students will change in the backstage dressing rooms. There will be signs on the dressing room doors indicating which classes are in each room. Take time at rehearsal to locate your child's dressing room, to save time when you are dropping her off for the recital.

Hair and Make-Up: All dancers should have their hair neatly pulled back away from the face and secured. Long hair must be pulled up off the neck. Please keep hats and headpieces in mind when deciding on a hair style. Apply mascara, blush and lipstick so your child will not look pale under the bright lights on stage. Please do not use glitter eye shadow, or spray glitter in your child's hair. Students should not wear jewelry while in costume.



**Recital Dates and Times:** 

Saturday June 1, 2024 Show 1: 1:30pm Show 2: 6:00pm Sunday, June 2, 2024 Show 3: 1:30pm

Recital Location: Blair High School Auditorium 440 North 10th Street Blair, NE 68008

#### **Recital Instructions:**

Please bring your child to her dressing room, in costume and make up, ready for the first dance, no sooner than 30 min. before the performance. Dressing rooms will not be open until 30 min. prior to the performance. It is very hard for the children to have to wait in the dressing rooms any longer before the show. If you have additional costumes, please bring them on a hanger, and put additional shoes and accessories in a bag or plastic bin.

We have adequate supervision in the dressing rooms and backstage. Our staff will assist with any costume changes. Label all costumes, shoes and accessories with your child's name. You may pick up your child at her dressing room after the recital is over. Parents of 3 and 4 year old students should pick up their child at intermission.

#### **Parent Volunteers:**

In order to have better supervision of the children in the dressing rooms before the show, we are asking for parent volunteers for each dressing room. Volunteers should report to the dressing room 45 min. before the show and stay with the children until they are taken to the stage. You may go to the auditorium to watch your child dance with her class and then return to the dressing room to help with the next costume change or wait for the children to be picked up.

Seating: We have three recital performances to ensure ample seating for our audiences. The auditorium doors will open 30 min. prior to the performance. Please invite friends and neighbors to the show as our recital is the best advertisement for our studio.

You may order tickets online at: http://tickets.shovation.com/BlairDanceCenterRecital 2024 Ticket sales begin May 8, at 9:00am.

Please be courteous to the performers and others in the audience by reminding your friends and family of proper theater etiquette. Applause during and after performances is greatly appreciated. Do not enter or exit the auditorium during a number, please do this in between numbers if you must. When entering and exiting the auditorium please use the doors in the back of the auditorium. Opening the side doors is very distracting to the dancers on stage. **Costumes:** may not be worn in the audience. If your child has finished her numbers by intermission, she must change into street clothes before going to the auditorium with you. You may leave her costume in the dressing room. This ensures a professional quality performance.

For an itemized list of what you will need for recital per class, please refer to the recital packet listed on the website.

A checklist will be included to be printed off at home. \*Reminder: All costumes should be wrinkle free. Please do not use an iron as that may possibly ruin the costume. Alternate methods such as using a steamer or hanging up the costumes in your bathroom during a shower are recommended.

Flowers and Gift Items: BDC is offering a new flower company this year in lieu of real flowers. Visit the "All Things Fancy" facebook page and instagram to see examples of these beautiful wooden flowers. a small bouquet will be on display at the front desk. Prices will range from \$15-25 and you dancer can keep them forever. Visit their table in the commons area, before the performance and during intermission. We will not run out of flowers.

#### **Recital Videos:**

No video cameras will be allowed at the performance due to exclusive rights of Mr. Video Productions. Flash photos are not allowed during the performance. Please inform your guests of this policy. You are allowed to video your child's class during **dress rehearsal** only.

A professional video of the recital is available for purchase online at: https://mrvideoonline.com/904629



Digital Downloads and DVD copies will be sent out 4-6 weeks after the recital.

Most of all, we want the recital to be a happy experience for our students. Performing in front of an audience is an important part of their dance education.

Music & Motion



### M&M Ballet:

Pink Pastel Tutu Dress

Pink Ballet Tights

Pink Ballet Shoes

Headpiece on Right Side/Center of

Head





### **Preschool Ballet:**





Pink Ballet Shoes

Headpiece on Right Side/Center of

Head

Kindergarten



# Kindergarten Ballet:

Pink Polka Dot Dress

SuntanTights

Pink Ballet Shoes

Headpiece on Right Side/Center of

Head



# Kindergarten Tap:

- - White/Green Fringe Costume

Suntan Tights

- Tan Tap Shoes (No Strings)
- Scrunchie Headpiece



2nd Grade Core



# 2nd Grade Ballet:



SuntanTights

Pink Ballet Shoes

Headpiece on Right Side of Head



#### 2nd Grade Tap:

Checkered Dress

Purple/Sequin Vest

Suntan Tights

Tan Tap Shoes (No Strings)

Headpiece on Right Side/Center of

Head

(Will **not** be wearing the black socks)

3rd Grade Core



# **3rd Grade Ballet:**

Pink/Purple Dress

SuntanTights

Pink Ballet Shoes

Headpiece on Right Side/Center of

Head

(Tambourine provided by Miss Jill)



# **3rd Grade Tap:**

- Blue Dress
- Suntan Tights
- Tan Tap Shoes (No Strings)
- White Headband

4th Grade Core



Purple Dress



Headpiece on Right Side of Head

#### 4th Grade Jazz:



Polka Dot Dress





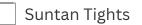
Suntan Tights

Pink Hair Ribbon Tied on the Right

Black Neck Ribbon Tied on the Left

### 4th Grade Tap:





Tan Tap Shoes

I					
	Feather Head	piece	(Feather	to	the
			(		

Right Side)

Beaded Necklace

5th Grade Core









White Dress



Suntan Tights

Pink Ballet Shoes

Headpiece on Right Side of Head

### 5th Grade Tap:



Tan Tap Shoes

Suntan Tights

Blue Hair Ribbon Tied on the Right

Black Neck Ribbon Tied on the Left

#### 5th Grade Jazz:



Purple Fringe Dress



Tan Jazz Shoes



Suntan Tights



Headpiece

6th Grade Core



Brown Dress



Suntan Stirrup Tights

1/2 Sole Lyrical Shoe

Headpiece on Right Side of Head

### 6th Grade Tap:





Suntan Stirrup Tights

(No Skin Showing on Feet)

#### Headpiece on Right Side of Head

#### 6th Grade Jazz:



Flower Dress

Tan Jazz Shoes

Suntan Stirrup Tights

White Headband (Bobby Pinned in Hair)

7th Grade Core



7th Grade Ballet:
-------------------



Navy Blue Dress



1/2 Sole Lyrical Shoe

# 7th Grade Tap:



Salmon Fringe Dress



Suntan Stirrup Tights

(No Skin Showing on Feet)

#### 7th Grade Jazz:



Pink Dress

Tan Jazz Shoes



Suntan Stirrup Tights



2 Pink Gloves



Ballet





#### 8th Grade Ballet:

White Dress



Suntan Stirrup Tights

1/2 Sole Lyrical Shoe

#### 8th Grade Tap:



Suntan Stirrup Tights

**Black Tap Shoes** 

#### 8th Grade Jazz:



**Red Fringe Dress** 



Suntan Stirrup Tights



2 Red Gloves

9th Grade Core



White -or- Tan Dress



- Suntan Stirrup Tights
- 1/2 Sole Lyrical Shoe
- Headpiece on Right Side of Head

# 9th Grade Tap:



Black Fishnets Over Tan Tights

**Black Tap Shoes** 

#### 9th Grade Jazz:



Multi-Colored Top



Multi-Colored Pant



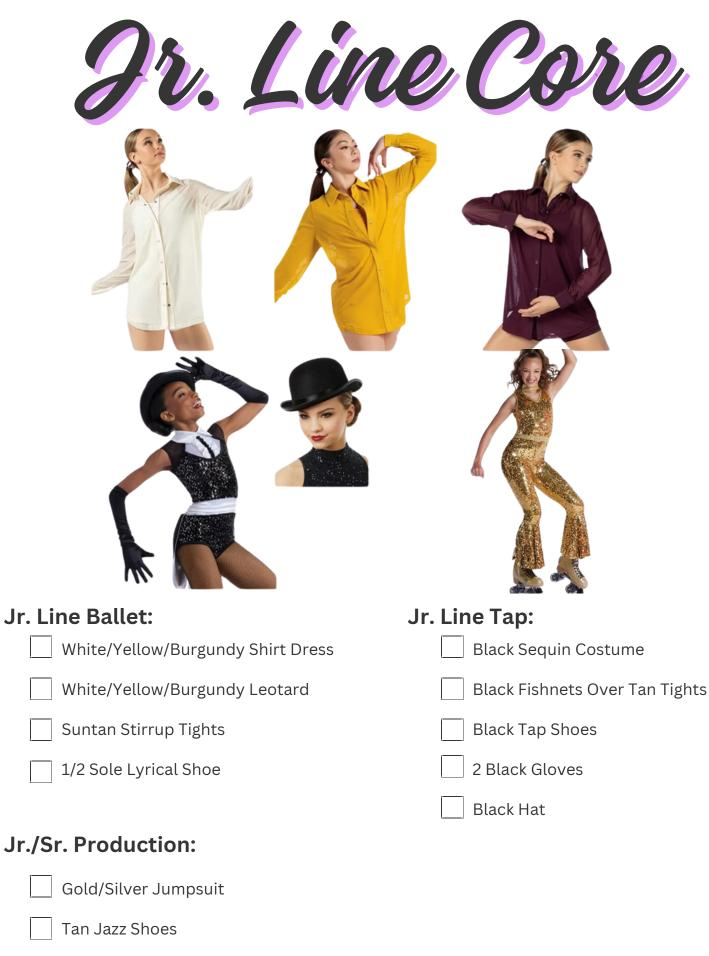
Tan Jazz Shoes



Suntan Stirrup Tights



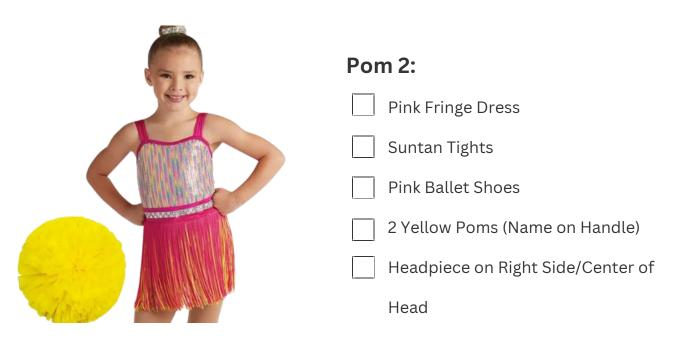
Sunglasses





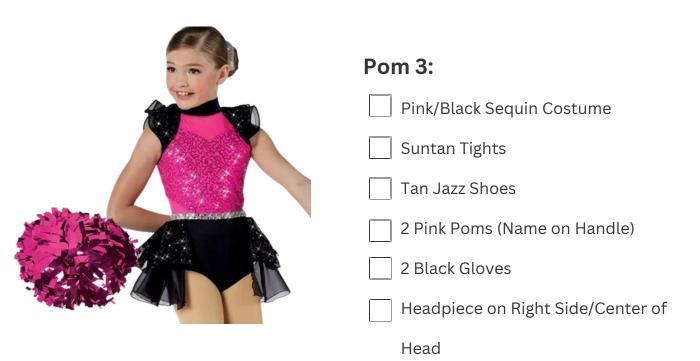
Sr. Lin	ve Core
Sr. Line Ballet:	Sr. Line Tap:
Burgundy Satin Dress	Gold Fringe Dress
Suntan Stirrup Tights	Black Fishnets Over Suntan Tights
1/2 Sole Lyrical Shoe	Black Tap Shoes
Headpiece on Right Side of Head	Gold Gloves
Sr. Line Jazz:	Headpiece on Right Side of Head
Black Vest	
Black Pant	Jr./Sr. Production:
Black Sports Bra (No Straps Showing)	Gold/Silver Jumpsuit
Suntan Stirrup Tights	Tan Jazz Shoes
Tan Jazz Shoes	Suntan Stirrup Tights
2 Red Gloves	






















# Hip Hop 3:

- Pink Crop Hoodie
- Pink Pants
- White Tank
- Black Tube Socks

(Need to Cover Ankles)

Black Hip Hop Shoes



	Pom 5:
	Sparkle Dress
	Suntan Stirrup Tights
	Tan Jazz Shoes
	1 White Pom (Name on Handle)
M N	1 Gold Pom (Name on Handle)
Hip 7	top 4
	Hip Hop 4:
	Black Jacket
	White Shirt
	2 Toned Jeans
	Suntan Stirrup Tights
	White Hat (Cross Bobby Pinned)
	White Tennis Shoes
Elite L	yrical
Elite Lyrical:	
Brown Satin Dress	
	and a

Suntan Stirrup Tights

1/2 Sole Lyrical Shoe/Tan Jazz Shoe

Headpiece on Right Side of Head

C	logg	ing 1
Cla	ogging 1:	
	Red Dress	
	Suntan Tights	
	White Clogging Shoes	
	White Hat	
C	loggi	ing 2
		Clogging 2:
		Black Jacket
		White Shirt Under Jacket
280		Red Pants
		Suntan Tights
		White Clogging Shoes
C	loggi	ing 3
Clogging 3:		
Red Metallio	СТор	
Orange Mes	h Shrug	
Black Leggir	ıgs	X X
Suntan Stirr	upTights	
White Clogg	ing Shoes	
Black Tube S	Socks (To Cover Ankles)	





#### **Pointe:**

Purple Tutu Dress

Pink Ballet Tights

Pink Pointe Shoes

Headpiece on Right Side of Head





### **Extra Production:**

Red/Black Fringe Dress





Red Fidora Hat (With Clear Elastic)